







LED Wall Pack

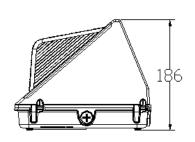
Model: SZ-WP60WA-5000K (P) / SZ-WP60W-AGSSC1-5000K

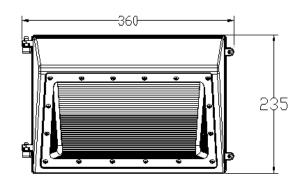
Advantage:

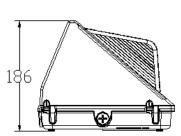
- UL&DLC certificate;
- IP65 Internal driver, with Photocell;
- Input voltage 120-277VAC;
- No UV or IR in the beam;
- Easy to install and operate;
- Energy saving, long lifespan;
- Light is soft and uniform, safe to eyes;
- Instant start, NO humming;
- Green and eco-friendly without mercury.

Application:

Entrance lighting, courtyard lighting; Industrial lighting, Outdoor landscape lighting; Building, The hotel; Wall lighting area and so on.







E-mail: jack@jsledpower.com

JS LED TECHNOLOGY CORP, DBA JS LED POWER INC

Tel: 001-626-338-8291



TECHNICAL DATA SHEET

Specifications

Product name	LED Wall Pack
Part No	SZ-WP60WA-5000K (P) / SZ-WP60W-AGSSC1-5000K
Dimension	360*235*186mm

Technical Characteristic

Color temperature	5000K
CRI	>70
Lumen	7200LM
Lumen Efficacy	120LM/W
Input Power	60W
Viewing Angle	110 Degree
Input Voltage	120-277VAC 50/60Hz
Driver model	China Brand Driver, with photocell
Photocell	Yes
PF	>0.9
Waterproof Rating	IP65

Materials

LED Type	3030/1.5W
LED QTY	90PCS
Housing	Aluminum(ADC12) +PC
Housing color	Brown

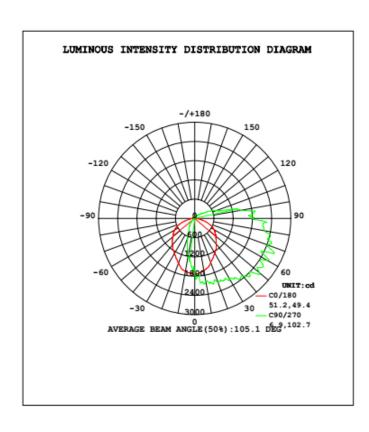
Others


Operating Temperature	-20℃ TO 45℃
Operating Humidity	20%-90% RH
Storage Temperature	-30℃ TO 80℃
Storage Humidity	10%-95%
Application	Outdoor / Indoor
Safety Certification	UL&DLC
Warranty Time	5 Years



Light Distribution Testing Parameters

DATA OF LAM	IP	PHOTOMETRIC DATA Eff: 113.01		.01 lm/W	
MODEL		Imax(cd)	2707	S/MH (CO/180)	1.09
NOMINAL POWER(W)	60	LOR (%)	100.0	S/MH (C90/270)	0.50
RATED VOLTAGE (V)	120	TOTAL FLUX (lm)	7280.4	η UP,DN(C0-180)	16.7,70.0
NOMINAL FLUX(lm)	7280.43	CIE CLASS	SEMI-D.	η UP,DN(C180-360)	0.5,12.8
LAMPS INSIDE	1	η up(%)	17.2	CIBSE SHR NOM	1.00
TEST VOLTAGE (V)	120.0	η down(%)	82.8	CIBSE SHR MAX	1.15





Note: The Curves indicate the illuminated area and the average illumination when the luminaire is at different distance.

Tel: 001-626-338-8291 E-mail:jack@jsledpower.com

TECHNICAL DATA SHEET

Package

Lamps Net Weight: 2.3kg / pcs

Model	Size	Qty/ Carton	Weight/ Carton
SZ-WP60WA-5000K (P) / SZ-WP60W-AGSSC1-5000K	390*270*245mm	1	2.8 KG





Notice For User

Please turn off power before install or change assembly parts.

The input voltage and lamps should be matched, after connecting the power line,

Please make sure the wiring section is insulated.

No-professionals, must not install and disassemble the lamps.

Trouble Shootings

Troubles	Check points
Flickering of the light	Turn off the power and turn on again in 3 minutes. If same phenomena occur, then call agencies
Out of working	Please check the connection

Tel: 001-626-338-8291